
Directions: Cut and paste the letters to make the word for the picture in the box.




visit twinkl.com

С	t	S	b	er	οί	i	S
ar	S	ll	S	ng	e	n	S

Page 1 of 4

twinkl

Directions: Cut and paste the letters to make the word for the picture in the box.



visit twinkl.com

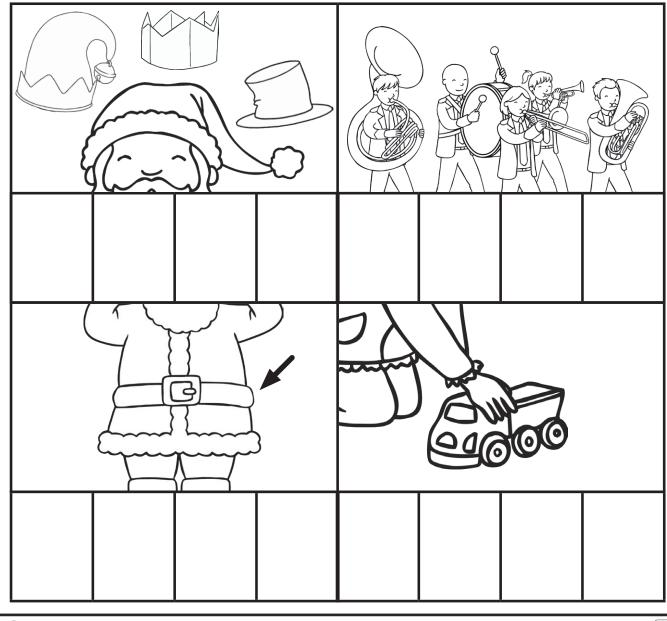
Quality Standar Approved

Page 2 of 4

twinkl

m	S	k	S	е	ck	ee	S
S	i	t	l	r	ng	t	0

Directions: Cut and paste the letters to make the word for the picture in the box.






Page 3 of 4

visit twinkl.com

h	b	е	r	ck	t	l	b
a	t	S	u	a	n	d	t

Directions: Cut and paste the letters to make the word for the picture in the box.



visit twinkl.com

h	g	u	i	m	f	р	t
S	ear	S	d	a	b	ck	S

Page 4 of 4

